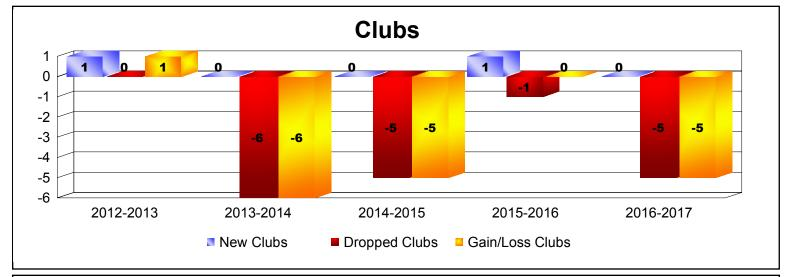
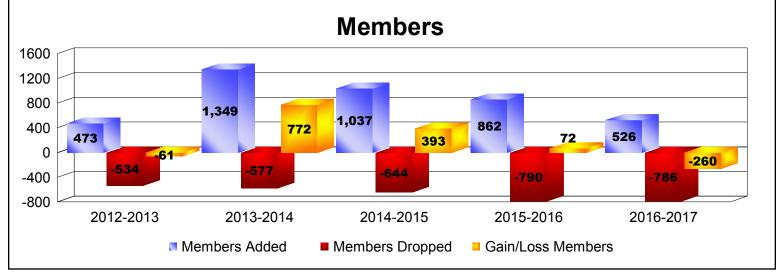
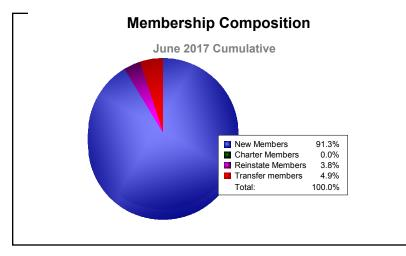
District 335 B

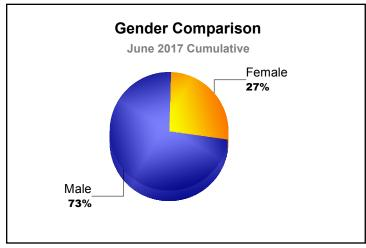
As of June 2017 Cumulative

Year	New Clubs	Dropped Clubs	Gain/ Loss Clubs	New Members	Charter Members	Reinstate Members	Transfer Members	Total Member Added	Total Members Dropped	Gain/ Loss Members
2012-2013	1	0	1	386	26	26	35	473	-534	-61
2013-2014	0	-6	-6	1315	0	11	23	1349	-577	772
2014-2015	0	-5	-5	996	0	6	35	1037	-644	393
2015-2016	1	-1	0	805	31	7	19	862	-790	72
2016-2017	0	-5	-5	480	0	20	26	526	-786	-260
Average	0	-3	-3	796	11	14	28	849	-666	183









MBR0065 Page 1 of 1 7/21/2017 12:50:35PM